

Input voltage	Output voltage	Output current	Output power	Efficiency	Size
8-36V DC	12V DC	6 Amps	72 Watts	94.2%	74*74*32mm



The WG8-36S1206 is a Non-isolated DC-DC converter that uses a synchronous rectification technology, and features high efficiency and power density. It has the dimensions of $74 \, \text{mm} \times 74 \, \text{mm} \times 32 \, \text{mm}$ (2.91 in. $\times 2.91$ in. $\times 1.26$ in) and provides the rated output voltage of $12 \, \text{V}$ and the maximum output current of 6A.

Features

- Design meeting RoHS / CE
- High efficiency: 94.2% (@ 12Vin, 25°C)
- Import capacitors, high reliability
- Input transient absorption protection
- Support -40 °C environment
- 100% full load burn-in test
- Short circuit, Over load, Over temperature protections
- Remote ON/OFF control (optional)
- Waterproof level IP68
- 2 Years warranty

Applications

- Industrial
- Alternative Energy
- Golf Cart
- Forklift
- Electromotor
- Telecommunications
- Boat & Yacht
- Medical
- LED Marketplaces and so on.

Model naming method

WG8-36S1206

WG: "szwengao" company name

8-36: Input rated voltage

S: Single output type

12: Output voltage

06: Output current





Electrical Specifications

Conditions: TA = 25 °C (77°F), Airflow = 1 m/s (200LFM), Vin =12V, Vout =12V, unless otherwise specified.

Parameter	Min.	Typ.	Max.	Units	Remarks	
Absolute maximum rati	ngs					
Operating ambient	40		. 50	0.0		
temperature	-40	-	+50	°C		
Shell ambient						
temperature	-40	-	80	°C		
Storage temperature	-55	-	100	°C		
Operating humidity	5	-	95	%	Non-condensing	
Atmospheric pressure	62	-	106	Кра		
Altitude	-	-	4000	m		
Cooling way	-	-	-		Natural cooling	
Input characteristics				1		
Input voltage	8	12/24	36	V	-	
Max. input voltage	-	-	38	V	Continuous	
Undervoltage shutdown	7.5	7.7	7.9	V	Automatic recovery	
Undervoltage recovery	8.1	8.3	8.5	V	Automatic recovery	
Max. input current	-	-	11	А	Vin =7.7V; Iout =6A	
No load current	-	30	40	mA	Vin =12V	
Positive electrode cable	16	-	-	AWG	If the wire length is greater than 50cm, it is	
Negative electrode cable	16	-	-	AWG	recommended to use a thicker wire diameter.	
Enable PIN cable	22	-	-	AWG	If the product has this feature	
Fuse	-	30	-	Α	Input positive has built-in fuse	
Output characteristics		<u> </u>	<u>'</u>	l		
Efficiency	-	94.2	-	%	Vin =12V; Iout =6A	
Output voltage	11.9	12.0	12.3	V	Vin =12V; Iout =6A	
Regulator accuracy	-	±1	-	%		
Voltage regulation	-	±1	-	%		
Load Regulation	-	±1	-	%		
Overvoltage protection	-	38	-	V	@25°C, TVS clamp protection	
Output current	0	-	6	А		
Overcurrent protection	6.8	6.9	7.1	А	Vin=12V	
External capacitance	0	2000	10000	μF		
0 1 - 1 2 - 1 1 2	-	160	200	mVp-p	Vin =8-36V; Iout=6A,	
Output ripple and noise					Oscilloscope bandwidth: 20 MHz	
Output voltage rise time	-	10	12	mS		
Boot delay time	-	15	17	mS		
Out voltage overshoot	-	1	2	%	Vin =12V, 50%-75% Load step	
Over temperature	_	_	90	°C	Shell temperature, @ 93°C Restore working	
protection			50		Silen temperature, @ 33 C Nestore working	
Short circuit protection	_	_	_		Long-term (4 hours) short circuit is not	
2ore an earle protection		_			damaged, Hiccup mode	
Positive electrode cable	16	-	-	AWG	If the wire length is greater than 50cm, it is	
Negative electrode cable	16	-	-	AWG	recommended to use a thicker wire diameter.	



Safety and EMC features					
	Input to Output	-	V	Looke a sument < 2 Fro. 1 min	
Anti-electric Strength	Input to Shell	≥500	V	Leakage current ≤ 3.5mA, 1min,	
	Output to Shell	≥500	V	no breakdown, no arcing	
	Input to Output		МΩ		
Insulation resistance	Input to Shell	≥50		Test voltage = 500V	
	Output to Shell				
Other characteristics					
Weight	≤ 290		g		
Package	White box				
MTBF	≥200,000		Н	Vin= 12V; Iout= 6A	
Switching frequency	220±10		KHz		

Characteristic Curves

Conditions: TA = 25° C (77°F), Vin = 12 V, Vout = 12 V , unless otherwise specified.

Figure 1, Efficiency

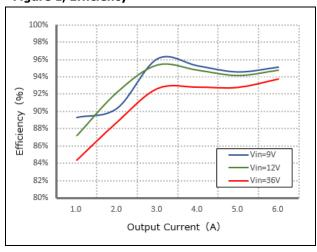


Figure 2, Power dissipation

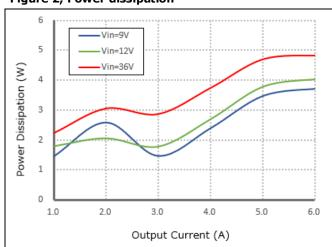
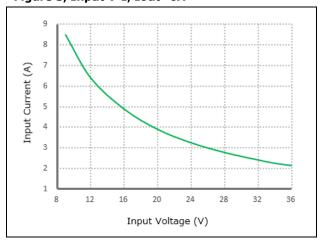


Figure 3, Input V-I, Iout=6A





Typical Waveforms

Conditions: TA = 25° C (77° F), Vin = 12V, unless otherwise specified.

Figure 4, 25% - 50% load dynamic

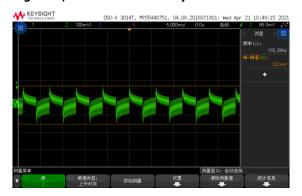


Figure 5, 50% - 75% load dynamic

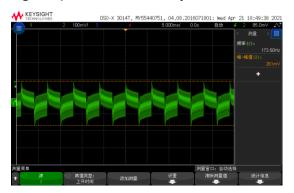


Figure 6, Output voltage established (Iout = 6A)

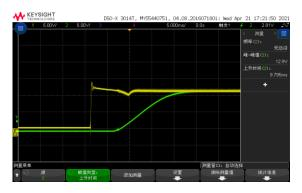


Figure 7, Output ripple & noise (Iout = 6A)



Feature Description

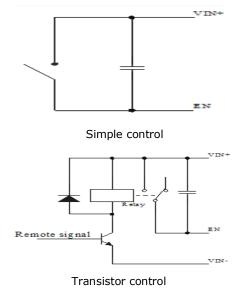
Remote On/Off (EN) (Optional)

Logic	Low level	High level	Left open
Enable	(0 - 8Vdc)	(8-38Vdc)	
Positive logic	Off	On	Off

Input Undervoltage Protection

The converter will shut down after the input voltage drops below the under-voltage protection threshold for shutdown. The converter will start to work again after the input voltage reaches the input under voltage protection threshold for startup. For the Hysteresis, see the Protection characteristics.

Various circuits for driving the EN



Output Overcurrent Protection

The converter equipped with current limiting circuitry can provide protection from an output overload or short circuit condition. If the output current exceeds the output overcurrent protection set point, the converter enters hiccup mode. When the fault condition is removed, the converter will automatically restart.

Overtemperature Protection

A temperature sensor on the converter senses the average temperature of the module. It protects the converter from being damaged at high temperatures. When the temperature exceeds the over temperature protection threshold, the output will shut down. It will allow the converter to turn on again when the temperature of the sensed location falls by the value of Over temperature Protection Hysteresis

Wiring Instructions

The input and output of this product is terminals. The user should ensure that the input and output wires and terminals are connected reliably, and pay attention to the wire diameter to meet the requirements of the power supply current. If the cable to be used is long, it needs Considering the voltage drop of the wire, if the voltage drop is too large, the voltage output at the load end may not meet the load demand. In this case, consider using a thicker wire diameter or reducing the length of the wire. Generally, if long wiring is required. Long line should be used on the side where the current is relatively small. For example, this product is a step-down product, so long lines should be used on the input side.

Thermal Consideration

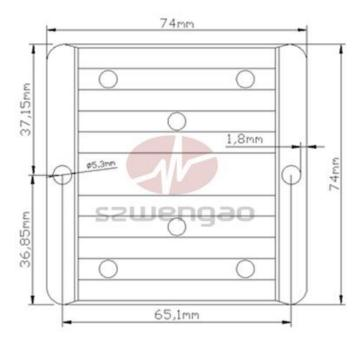
Sufficient airflow should be provided to help ensure reliable operating of the WG8-36S1206

Therefore, thermal components are mounted on the top surface of the WG8-36S1206 to dissipate heat to the surrounding environment by conduction, convection and radiation. Proper airflow can be verified by measuring the temperature at the middle of the base plate.











Shenzhen Wengao Electronic Co., Ltd

A: 2/F A, Bldg.A2, Anle Ind. Hangcheng RD., Xixiang Street, Baoan Dist., Shenzhen, China 518102

T: +86 755 29418061 F: +86 755 29418061 E: <u>info@wengaoelec.com</u> W: www.wengaoelec.com