Series 20-9159





The 9159 series of Board-to-Board interconnect system allows two PCB's to be mated end-to-end creating strips of LED lighting. Designed specifically for the unique Solid State Lighting (SSL) market requiring coplanar (horizontal-to-horizontal) PCB mating with a 5 Amp current rating in the smallest package available. These single sided SMT connectors are perfect for both FR4 and metal boards where you need to butt the boards up together to minimize separation. Availably of both white and black insulation colors make them perfect for lighting as well as industrial applications. With sizes from 2p-6p, these high reliability connectors boast gold plated beryllium copper receptacle contacts for harsh environments.

APPLICATIONS

- Coplanar PCB mating in SSL products
- LED linear lighting strips
- Application Notes: refer to 201-01-123

FEATURES AND BENEFITS

- Single sided SMT: supports FR4 and metal PCB's
- 5 Amp current rating: exceeds general market needs
- 5.5mm mated width: minimizes PCB space to decrease LED pitch
- Gold plated BeCu spring contacts: reliability for harsh environments

Х

- Optional retaining clip: provides positive connector mating during vibration
- Available in white: supports SSL market preferences

ELECTRICAL

- Current Rating: 5 Amps / Contact
- Voltage Rating: 125 VAC

ENVIRONMENTAL

• Operating Temperature: -40°C to +125°C

01

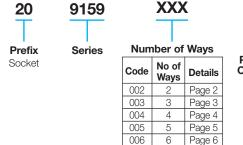
MECHANICAL

Insulator Material: Nylon: VL94VO

16

- Contact Material: BeCu / Phos Bronze
- Plating: Gold / Tin over Nickel
- Durability: 10 Cycles

HOW TO ORDER





1

	Connecto					
p	Pitch					
or	01 = 3mn					

	Λ						
						Т	
or	Color/Approval						
	Code	Color	Approval		Code	Contact	Bracket
m	1	White	Standard		16	Gold in Contact Area	Tin
	9	White	UL Approved			Gold on Solder Tail	all over



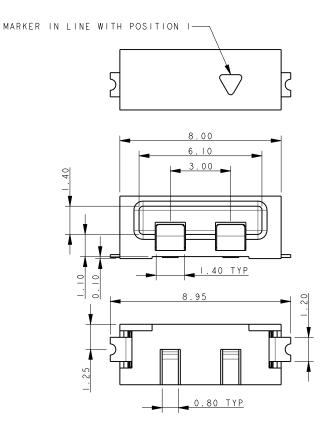
Certification: UL File #E90723

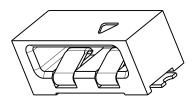


Series 20-9159



SOCKET 2 WAY 2 PART PCB STRIP CONNECTOR

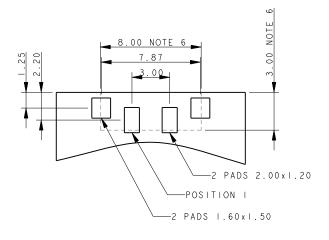


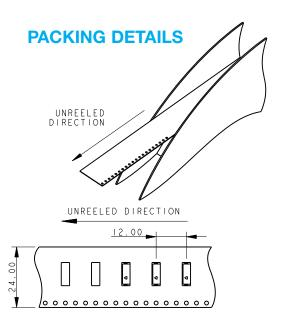


NOTES:

- 1. FOR MORE INFORMATION REFER TO PRODUCT SPEC 201-01-119.
- 2. DIMENSIONS ARE REFERENCE DIMENSIONS UNLESS TOLERANCES.
- 3. INSULATOR MATERIAL: NYLON 46. COLOR REFER TO PAGE 1.
- 4. CONTACT MATERIAL: COPPER ALLOY, GOLD OVER NICKEL.
- 5. BRACKETS: COPPER ALLOY, TIN PLATED.
- 6. OUTLINE OF CONNECTOR.
- 7. PACKING TAPE AND REEL, QUANTITY 1400 PER REEL.

2 WAY PCB BOARD LAYOUT

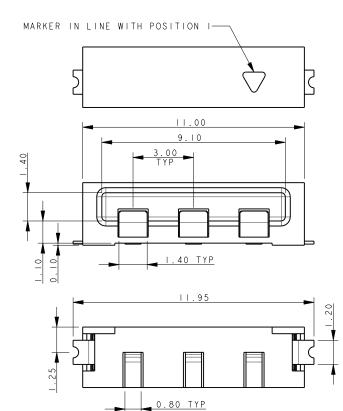


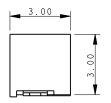


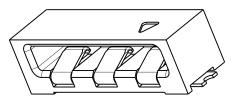


Series 20-9159

SOCKET 3 WAY 2 PART PCB STRIP CONNECTOR



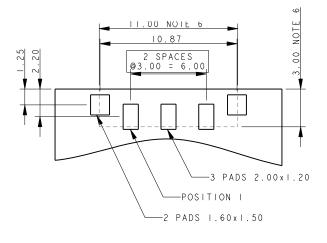


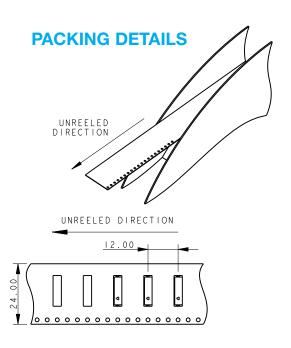


NOTES:

- 1. FOR MORE INFORMATION REFER TO PRODUCT SPEC 201-01-119.
- 2. DIMENSIONS ARE REFERENCE DIMENSIONS UNLESS TOLERANCES.
- 3. INSULATOR MATERIAL: NYLON 46. COLOR REFER TO PAGE 1.
- 4. CONTACT MATERIAL: COPPER ALLOY, GOLD OVER NICKEL.
- 5. BRACKETS: COPPER ALLOY, TIN PLATED.
- 6. OUTLINE OF CONNECTOR.
- 7. PACKING TAPE AND REEL, QUANTITY 1400 PER REEL.

3 WAY PCB BOARD LAYOUT

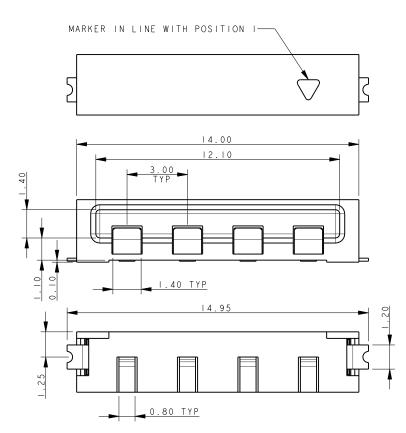


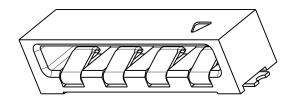


Series 20-9159



SOCKET 4 WAY 2 PART PCB STRIP CONNECTOR

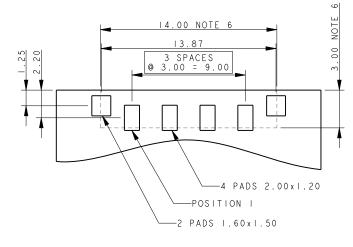


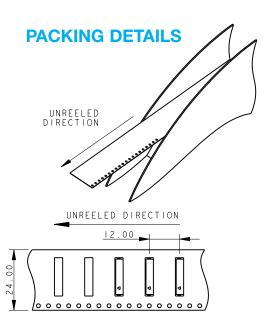


NOTES:

- 1. FOR MORE INFORMATION REFER TO PRODUCT SPEC 201-01-119.
- 2. DIMENSIONS ARE REFERENCE DIMENSIONS UNLESS TOLERANCES.
- 3. INSULATOR MATERIAL: NYLON 46. COLOR REFER TO PAGE 1.
- 4. CONTACT MATERIAL: COPPER ALLOY, GOLD OVER NICKEL.
- 5. BRACKETS: COPPER ALLOY, TIN PLATED.
- 6. OUTLINE OF CONNECTOR.
- 7. PACKING TAPE AND REEL, QUANTITY 1400 PER REEL.

4 WAY PCB BOARD LAYOUT

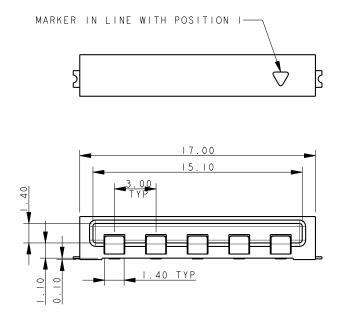


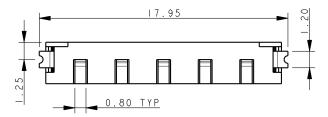


Series 20-9159

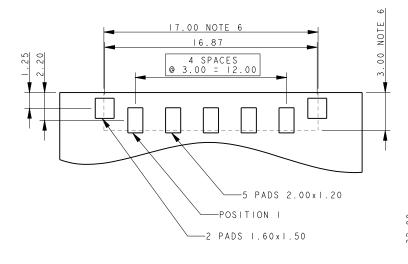


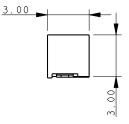
SOCKET 5 WAY 2 PART PCB STRIP CONNECTOR

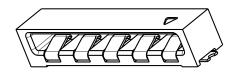




5 WAY PCB BOARD LAYOUT

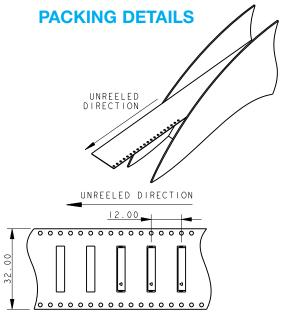






NOTES:


- 1. FOR MORE INFORMATION REFER TO PRODUCT SPEC 201-01-119.
- 2. DIMENSIONS ARE REFERENCE DIMENSIONS UNLESS TOLERANCES.
- 3. INSULATOR MATERIAL: NYLON 46. COLOR REFER TO PAGE 1.
- 4. CONTACT MATERIAL: COPPER ALLOY, GOLD OVER NICKEL.
- 5. BRACKETS: COPPER ALLOY, TIN PLATED.
- 6. OUTLINE OF CONNECTOR.
- 7. PACKING TAPE AND REEL, QUANTITY 1400 PER REEL.

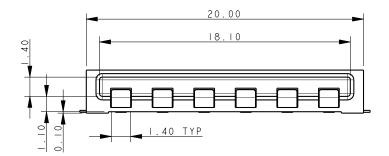


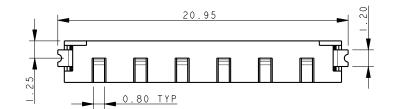
Series 20-9159



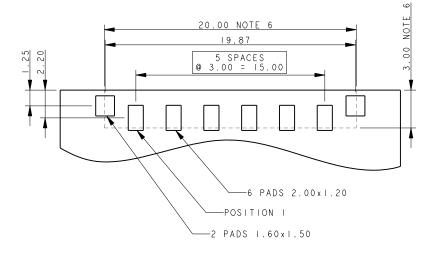
SOCKET 6 WAY 2 PART PCB STRIP CONNECTOR

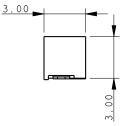


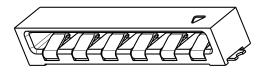




6 WAY PCB BOARD LAYOUT







NOTES:

- 1. FOR MORE INFORMATION REFER TO PRODUCT SPEC 201-01-119.
- 2. DIMENSIONS ARE REFERENCE DIMENSIONS UNLESS TOLERANCES.
- 3. INSULATOR MATERIAL: NYLON 46. COLOR REFER TO PAGE 1.
- 4. CONTACT MATERIAL: COPPER ALLOY, GOLD OVER NICKEL.
- 5. BRACKETS: COPPER ALLOY, TIN PLATED.
- 6. OUTLINE OF CONNECTOR.
- PACKING TAPE AND REEL, QUANTITY 1400 PER REEL.

